

WE COLLECTED DONOR-ADVISED FUND DATA FROM **989** ORGANIZATIONS



had **593,356** donor-advised fund accounts with charitable assets totaling **\$72.35** billion. 603 COMMUNITY FOUNDATIONS

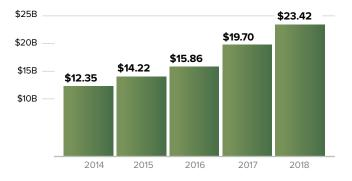
had 77,234 donor-advised fund accounts with charitable assets totaling \$33.87 billion. 332 SINGLE-ISSUE CHARITIES

had 57,973 donor-advised fund accounts with charitable assets totaling \$15.19 billion.

GRANTS

Grants from donor-advised funds to charitable organizations reached a new high at **\$23.42 billion** – an 18.9 percent increase.



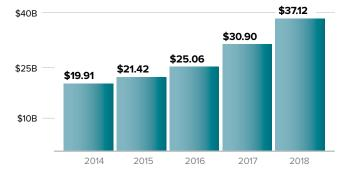


CONTRIBUTIONS

Contributions to donor-advised funds in 2018 totaled \$37.12 billion

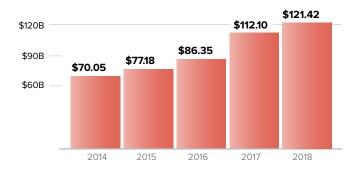
- an increase of 20.1 percent.







All **\$121.42 billion** in donor-advised funds are available for charitable purposes.





Total Number



DONOR-ADVISED FUNDS

are the fastest-growing and most popular charitable giving vehicle. They outnumber private foundations by more than 9:1. The grant payout rate from donor-advised funds annually exceeds 20% for every year on record.

728,563

DONOR-ADVISED FUND GROWTH COMPARED WITH INDEPENDENT FOUNDATION GROWTH (\$B)

Independent Foundations	2017	2018	% Change
Charitable Assets	\$ 823.81	\$ 872.65	5.9%
Total Grant Dollars	\$ 49.50	\$ 54.03	9.2%
Total Number	80,0001		
Donor-Advised Funds	2017	2018	% Change
Charitable Assets	\$ 112.10	\$ 121.42	8.3%
Total Grant Dollars	\$ 19.70	\$ 23.42	18.9%

469,331

¹ The most recent estimate available for the number of independent foundations is 79,489 in 2015, Candid/The Foundation Center. Italic indicates an estimate based on data from Candid/The Foundation Center, Giving USA 2018 and Giving USA 2019.

National Philanthropic Trust provides this report as a public service to our colleagues who are interested in donor-advised funds. The Donor-Advised Fund Report is cited in media outlets across the US and the world, including:



55.2%